Bins & Enclosures



Kawatiri Double Bin Enclosure

Enclosure. Our double bin enclosures offer a safe solution to house wheeled bins and offer double bin storage for rubbish or a combination of rubbish and





Quality & durability

- Rubbish bin enclosure to suit 240L wheeled bin
- Full aluminium construction
- Powdercoated finish- dual colour
- Top cover with reducer
- Stainless steel hinges & vandal proof lock
- Surface mounted
- Custom features (optional)
 - Advertising panels on 2 sides
 - Custom design cutout
 - Custom colours

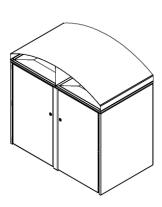
Ideal for


- Parkscapes
- Streetscapes
- Commercial Areas
- Shopping Centres

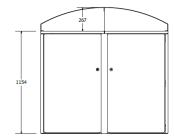
Finish

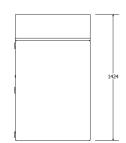
• Surfaces powder coated in colour of choice from our standard colour range

Specifications









*A wide range of colours are available to suit your desired colour scheme.

